


# **3D Hollow Cone Nanoprobes for Electric AFM Applications**




# Lukas Seewald<sup>1</sup>, Robert Winkler<sup>1</sup>, Michele Brugger-Hatzl<sup>2</sup>, Harald Plank<sup>1,2,3</sup>

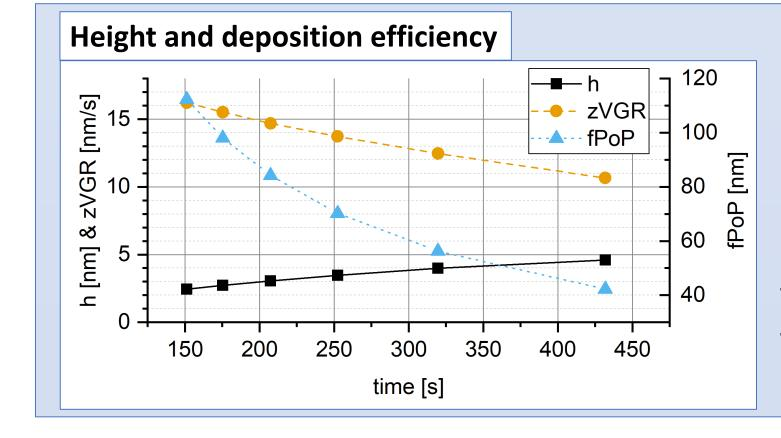
1. Christian Doppler Laboratory DEFINE, Graz University of Technology, 8010 Graz, Austria 2. Graz Centre for Electron Microscopy, 8010 Graz, Austria

3. Institute of Electron Microscopy and Nanoanalysis, Graz University of Technology, 8010 Graz, Austria

# 1. Introduction

Atomic Force Microscopy is a powerful microscopy technique that has brought great insights into many areas of research. First, nanosharp probes enable topographic surface investigations down to the lowest nanoscale and even below. Moreover, functionalized probes allow simultaneous mapping of materials properties at unprecedented resolution. Due to resolution and design flexibility 3D-nanoprinting via FEBID is well suited to fabricate functionalized AFM probes, like the here presented Hollow Cone concept[1]. Post-growth purification in the presence of water vapor minimizes the carbon content in the as-grown deposit[2,3]. While materials properties can be deliberately tuned, the overall shape and morphological aspects like the apex radius are preserved allowing for high-resolution AFM operation in combination with advanced probe functionalities.



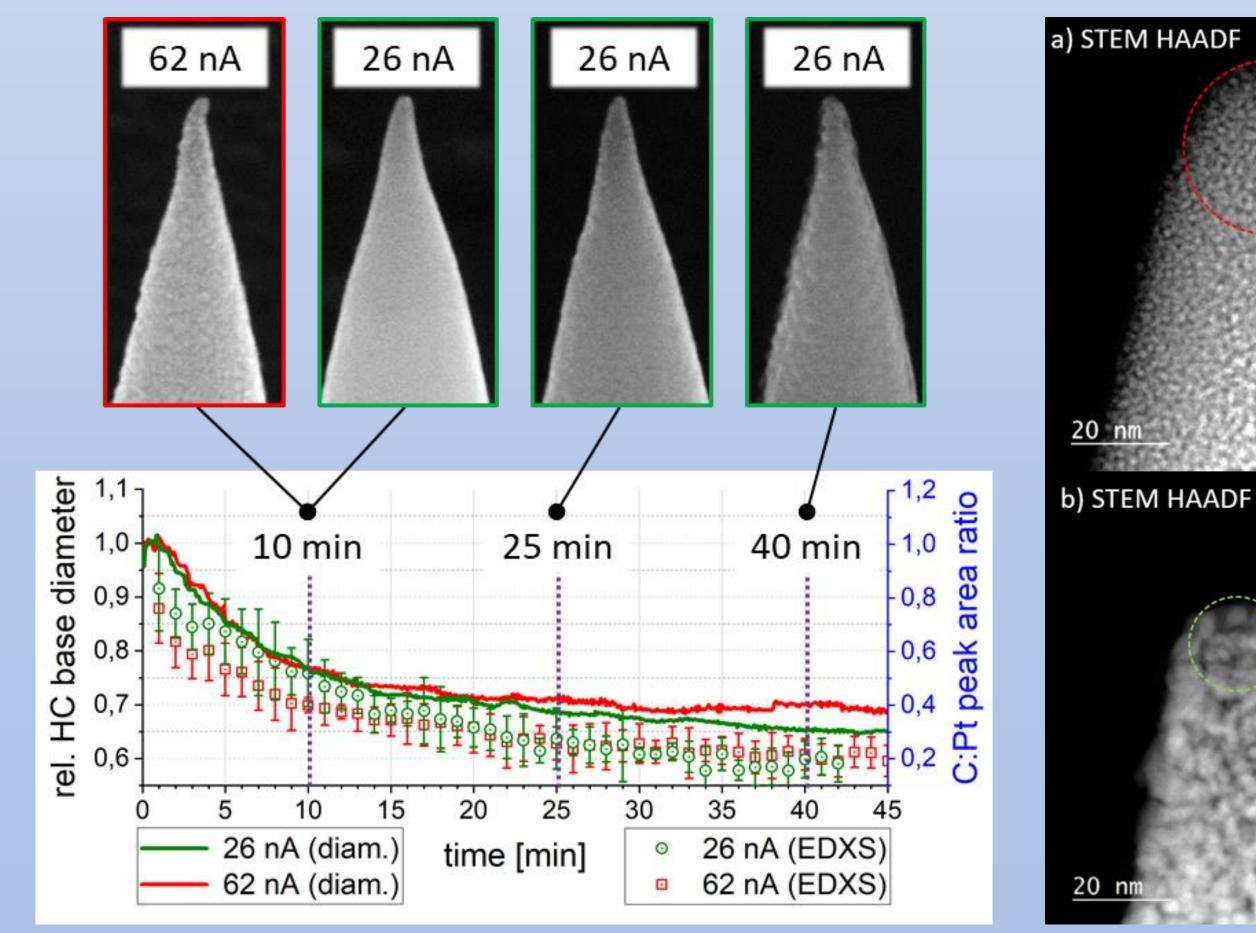


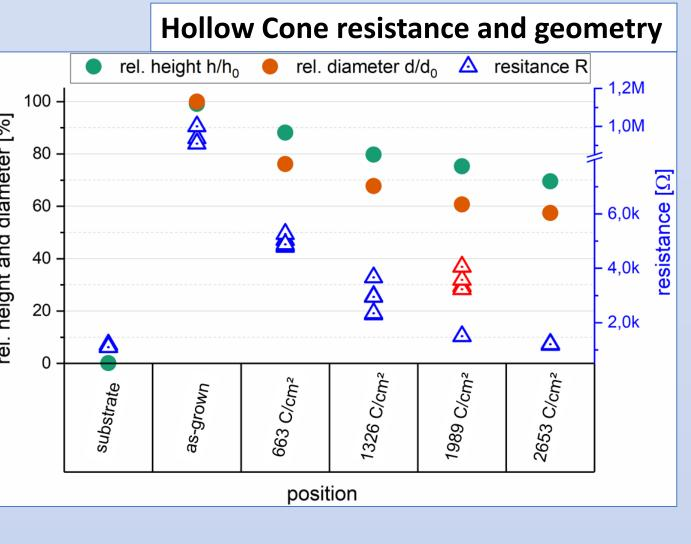
# 2. Initial Fabrication Aspects

The Hollow Cone design combines a resilient base terminated with sub-10 nm apexes. Extensive studies were done to identify ideal beam and patterning parameters to achieve (1) symmetric tip regions with (2) sharp apex radii and (3) smooth side walls and (4) high mechanical stability to fulfill AFM related demands for reliable operation.

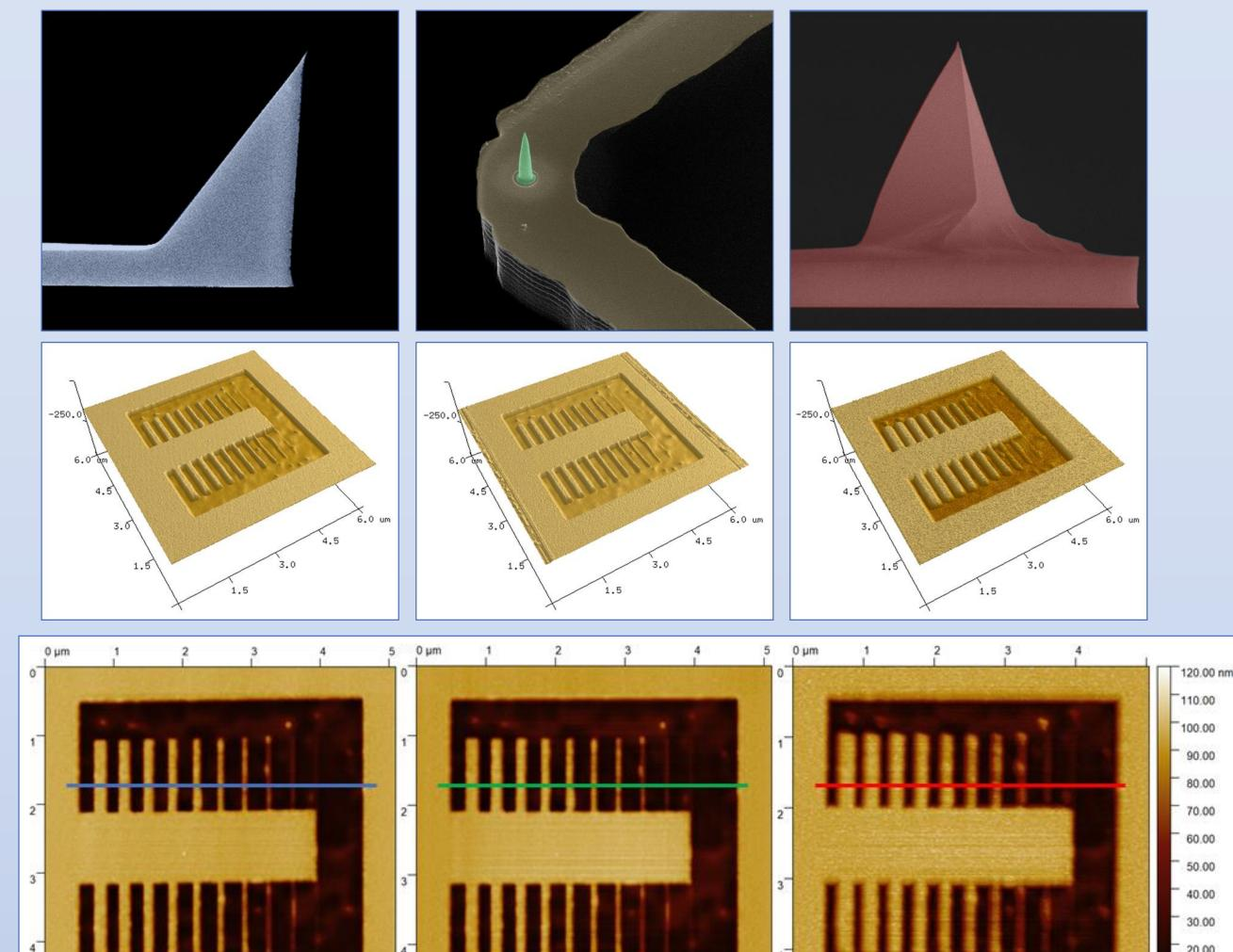
# 3. Purification Aspects

In the as-grown state, fine Pt-grains are dispersed in a carbon matrix and a large electric resistance is present, preventing electrical applications. Electron irradiation in conjunction with water vapor removes carbon from the deposit and thereby improves the resistance by orders of magnitude. Though carbon removal is accompanied by a substantial volume loss, the inherent robustness of the Hollow Cone design allows for crack- / pore-free material transfer into pure metals. Parameters were again optimized to fulfil AFM related demands.



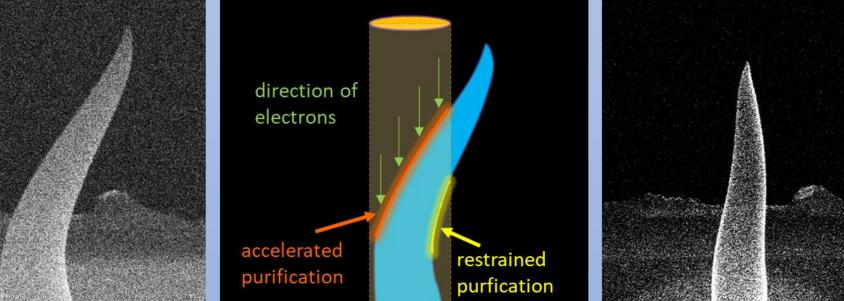


# 5. AFM Operation – High Resolution and Functionalities



## 4. Self-Alignment during Purification

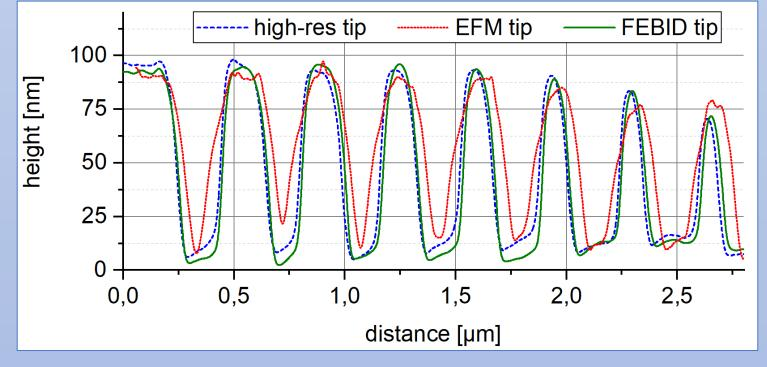
Drift issues can cause a slanted Hollow Cone shape after deposition. Interestingly, the dynamics of the purification process enable a self-alignment, which can cominitial non-perfect pensate shapes. While a dramatic example is shown here, typical deviations are entirely compensated.






#### high-resolution tip

### **FEBID tip**

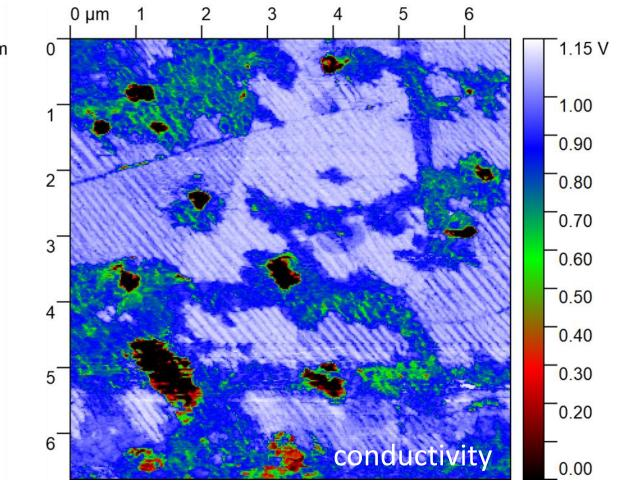


#### CAFM on Graphene with Sb Particles



#### Topographic measurements dethe Hollow Cone monstrate resolution capabilities, comparable to commercial high-res tips. Further, conductive (CAFM) and electrostatic (EFM) measurements proved the functionality and resolution. By that, FEBID tips combine the best of both worlds.

EFM tip (Ptlr coated)

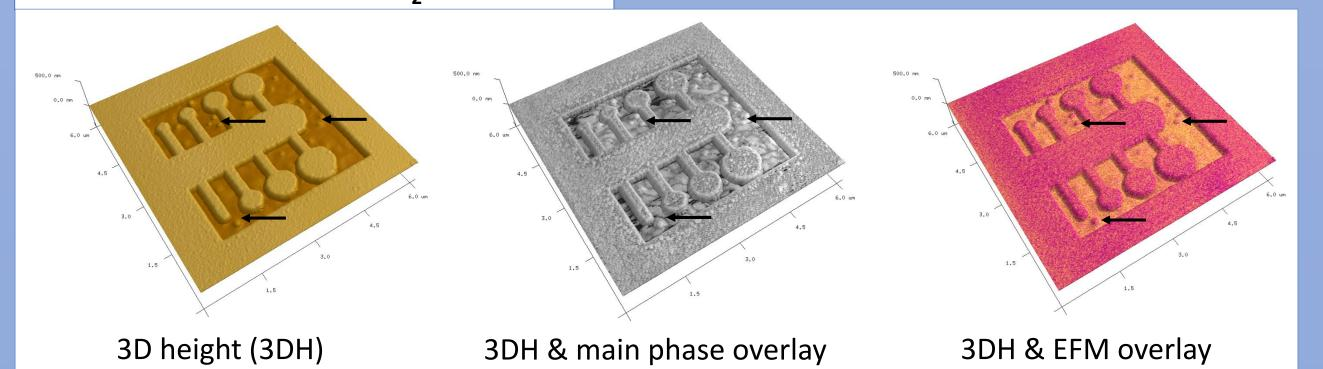


#### EFM on FIB Processed Au-SiO<sub>2</sub>-Si Substrate



# 6. Conclusions

- Implementation and optimization of conductive AFM probe fabrication
- Subsequent material transfer via H<sub>2</sub>O assisted purification successful
- Comparison to commercial probes underlines resolution and functional capabilities



# References

# Acknowledgements

purified

r~10 nn

[1] Plank, H. (2022) Multifunctional Nanoprobes for Scanning Probe Microscopy (US 17102900) [2] B. Geier et al., Journal of Physical Chemistry C (2014) [3] Z. Warneke et al., Beilstein Journal of Nanotechnology (2018)



Special thanks go to the FELMI-ZFE team, in particular to Prof. Dr. Gerald Kothleitner (head of the institute), Prof. Dr. Ferdinand Hofer (previous head of the institute) and to all members of the work group S<sup>3</sup>. Furthermore, the support from Jason Fowlkes is highly appreciated.

# Contact

